

KFHC Market Monitor

Monthly - Equity Market Updates

December 2022

For Private Use Only



Important Notice

This information is only intended for the client and should not be passed on to any other person.

This presentation is provided for information purposes only on the express understanding that the information contained herein will be regarded and treated as strictly confidential. It is not to be delivered nor shall its contents be disclosed to anyone other than the entity to which it is being provided and its employees without the prior written consent of KFH Capital Investment Company K.S.C.C. ("**KFH Capital"**).

Moreover, it shall not be reproduced or used, in whole or in part, for any purpose other than for the consideration of the financing or transaction or services described herein, without the prior written consent of KFH Capital. The information contained in this presentation does not purport to be complete and is subject to change. This is a commercial communication. The presentation does not include a personal recommendation and does not constitute an offer, or the solicitation of an offer for the sale or purchase of any financial product, service, investment or security.

Whilst every care has been taken in preparing this document, no member of KFH Capital gives any representation, warranty or undertaking and accepts no responsibility or liability as to the accuracy or completeness, timeliness or correctness of the information set out in this document. All views, opinions and estimates contained in this document may be changed after publication at any time without notice. Past performance is not indicative of future results. For the avoidance of doubt, our duties and responsibilities shall not include tax advisory, legal, regulatory accounting or other specialist or technical advice or services. You are to rely on your own independent appraisal of and investigations into all matters and things contemplated by this presentation. By accepting this presentation, you agree to be bound by the foregoing limitations. Kindly note that this presentation does not represent an offer of funding since any facility to be granted in terms of this presentation would be subject to KFH Capital obtaining the requisite internal and external approvals.

This presentation is not intended for the use of retail clients and must not be acted on or relied on by persons who are retail clients. Any investment or investment activity to which this presentation relates is only available to persons other than retail clients and will be engaged in only with such persons. Persons into whose possession this presentation comes are required by KFH Capital to inform themselves about and to observe any such restrictions.

© KFH Capital K.S.C.C. All rights reserved.



Table of Contents

1	Equity Markets – Update
	Commodities - Overview
3	Kuwait Market – Monthly Summary



Equity Markets – Update

Equities to remain under pressure with potential downside risks; key headwinds include slowing economic activity; tight financial conditions amid rate hikes and challenging earnings outlook

The S&P 500 projected full year 2023 profit growth at 4.7% down from 2022 expected growth of 5.7%

The Q4FY2022 for the S&P500 companies is estimated to record a decline of 1.1% on a year-on-year basis which would be the first quarterly earnings decline since 2020 as per Refinitiv;

The European company earning are forecasted for a sharp slowdown going into 2023 as per the same report

GCC equities remained volatile with a strong 1H2022; however, 2H2022 witness profit booking

The UAE markets were top performers with the Abu Dhabi General Index recording 20.30% gains. Several mega IPOs of state-owned companies in UAE supported the markets during 2022.

The Saudi Tadawul recorded a loss of 7.12% during 2022; the Index remained volatile as it recorded a high of 13,900 during the first half of 2022 following which the Index recorded a yearly low below 9,950 during the month of December

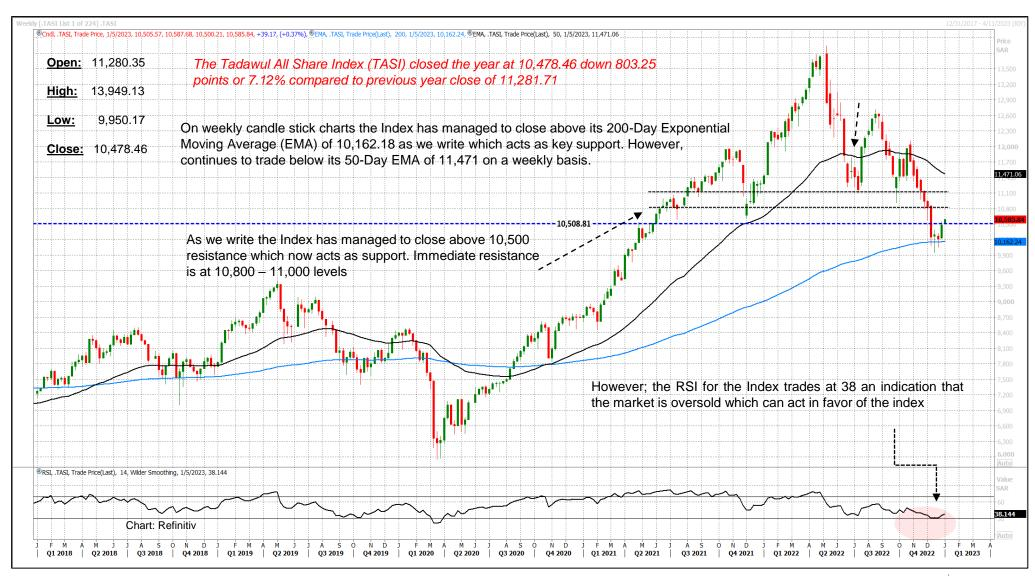
Similarly; the Kuwait Premier Market Index recorded a yearly high of over 9,400 followed by a low of 7,600 during October 2022

Global Equity Markets	Index Closing*	MTD (%)	YTD (%)	Market Cap (USD Billion)	P/Ex
NASDAQ 100 Index	10,939.76	(9.06)	(32.97)	13,268.90	23.72
FTSE 100	7,451.74	(1.60)	0.91	2,048.76	11.11
STOXX Europe 600	424.89	(3.44)	(12.90)	11,782.47	11.97
German Dax Index	13,923.59	(3.29)	(12.35)	1,483.21	13.05
Hang Seng Index	19,781.41	6.37	(15.46)	22,683.48	11.00
S&P GCC Composite Index	139.20	(4.69)	(7.16)	893.63	14.75
Kuwait - Premier Market Index	8,115.68	(4.43)	6.24	123.92	22.41
Saudi Arabia	10,478.46	(3.84)	(7.12)	2,623.63	12.89
Abu Dhabi	10,211.09	(3.23)	20.30	676.04	28.91
Dubai	3,336.07	0.36	4.39	122.00	7.61
Qatar	10,681.07	(10.44)	(8.13)	150.74	12.02

Source: Refinitiv; *Index Closing as of December 30; 2022; Valuations are on TTM basis;



Tadawul All Share Index (TASI) – Weekly Candlestick Chart

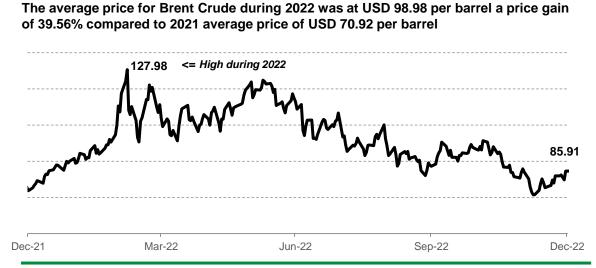




Commodities – Overview

Strong demand from Mainland China and weak dollar to support prices in 2023

- The forecast for Chinese economic growth from 2023 is 5% which an upside from 2022 expectations of 3.3%. Key tailwinds include the opening up of the economy and increased government spending
- A weak dollar supports commodity demand; the dollar Index which indicates the strength of the USD against a basket of six influential currencies closed at 103.5 which is 9.3% decline from its recent high of 114.1



Gold remained flat during 2022; average price for 2022 USD 1,801.27 per Oz up 0.17% compared to 2021 average price of USD 1,798.19 per Oz



Source: Refinitiv, as of December 30; 2022



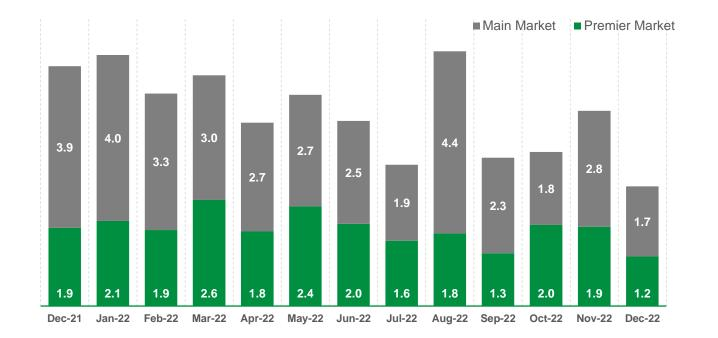
Kuwait Market – Monthly Summary



KSE Trading Parameters – Volume Traded

KSE Market Volume - in Billion Shares

- The total number of shares traded during 2022 was to the tune of 55.81 billion shares a decline of 34.0% when compared to 2021 trading of 84.56 billion shares
- The decline was driven by 47.1% decline in volumes in the Main Market. The Main market saw 33.24 billion shares of trading during 2022
- The Premier Market segment volumes were up by 4.0% at 22.56 billion shares during the same period



Volume (Million Shares)	Jan-22	Feb-22	Mar-22	Apr-22	May-22	Jun-22	Jul-22	Aug-22	Sep-22	Oct-22	Nov-22	Dec-22	2022	2021	Change (%)	2022 Daily Average
Premier Market	2,078.44	1,856.02	2,590.50	1,819.48	2,433.38	2,005.09	1,591.34	1,767.39	1,287.27	1,988.71	1,934.15	1,217.54	22,569.32	21,699.91	4.0%	92.50
Main Market	4,045.12	3,329.85	3,040.37	2,645.62	2,718.45	2,512.18	1,854.03	4,445.49	2,331.28	1,782.19	2,829.03	1,708.74	33,242.35	62,864.69	-47.1%	136.24
All Share	6,123.56	5,185.87	5,630.87	4,465.10	5,151.83	4,517.27	3,445.37	6,212.88	3,618.55	3,770.90	4,763.18	2,926.28	55,811.67	84,564.61	-34.0%	228.74

Source: Refinitiv, as of December 29, 2022



KSE Trading Parameters – Value Traded

Main Market Premier Market 363 388 184 310 411 359 482 515 304 416 215 209 227 1.239 1,171 1,108 995 933 886 871 816 774 755 713 710 538 Aug-22 Sep-22 Dec-21 Jan-22 Feb-22 Mar-22 Apr-22 May-22 Jun-22 Jul-22 Oct-22 Nov-22 Dec-22

KSE Market Value - in KWD Million

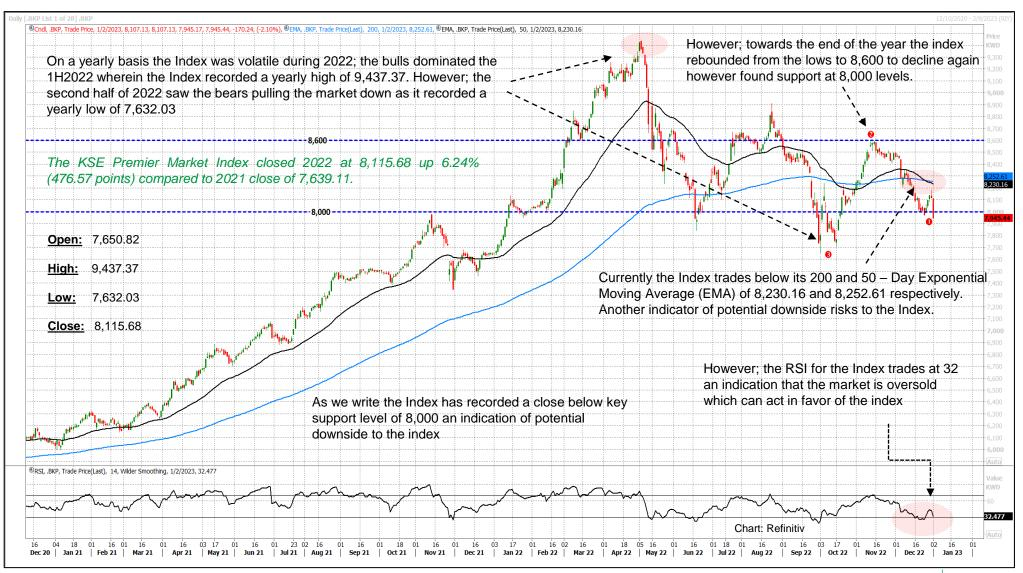
- The total value traded during 2022 KWD 14.72 billion an increase of 8.2% when compared to 2021 levels of KWD 13.61 billion
- The Premier Market Index recorded KWD 10.75 billion in value traded an increase of 34.4% during 2022.
- The Main Market value traded was down by 29.3% to KWD 3.96 billion during the same period

Value (KWD Million)	Jan-22	Feb-22	Mar-22	Apr-22	May-22	Jun-22	Jul-22	Aug-22	Sep-22	Oct-22	Nov-22	Dec-22	2022	2021	Change (%)	2022 Daily Average
Premier Market	773.99	816.43	1,171.48	933.38	1,238.86	995.17	713.06	885.67	710.33	1,107.91	871.49	537.63	10,755.39	8,002.25	34.4%	44.08
Main Market	515.26	482.10	387.51	411.08	363.03	310.32	215.06	358.59	209.44	183.71	304.50	226.73	3,967.33	5,610.00	-29.3%	16.26
All Share	1,289.25	1,298.53	1,558.98	1,344.46	1,601.89	1,305.49	928.11	1,244.27	919.77	1,291.62	1,175.99	764.35	14,722.72	13,612.25	8.2%	60.34

Source: Refinitiv, as of December 29, 2022



Kuwait Premier Market – Daily Candlestick Chart





Key Contacts

KFH Capital Investment Company K.S.C.C.

Investment Banking Division – Research Department P.O. Box: 3946 Safat,13040 Kuwait Tel.(+965) 2298 7000 Company: www.kfhcapital.com.kw Email: ird@kfhcapital.com.kw

