


KFHC Market Monitor

Monthly - Equity Market Updates

September 2022



Important Notice

This information is only intended for the client and should not be passed on to any other person.

This presentation is provided for information purposes only on the express understanding that the information contained herein will be regarded and treated as strictly confidential. It is not to be delivered nor shall its contents be disclosed to anyone other than the entity to which it is being provided and its employees without the prior written consent of KFH Capital Investment Company K.S.C.C. ("KFH Capital").

Moreover, it shall not be reproduced or used, in whole or in part, for any purpose other than for the consideration of the financing or transaction or services described herein, without the prior written consent of KFH Capital. The information contained in this presentation does not purport to be complete and is subject to change. This is a commercial communication. The presentation does not include a personal recommendation and does not constitute an offer, or the solicitation of an offer for the sale or purchase of any financial product, service, investment or security.

Whilst every care has been taken in preparing this document, no member of KFH Capital gives any representation, warranty or undertaking and accepts no responsibility or liability as to the accuracy or completeness, timeliness or correctness of the information set out in this document. All views, opinions and estimates contained in this document may be changed after publication at any time without notice. Past performance is not indicative of future results. For the avoidance of doubt, our duties and responsibilities shall not include tax advisory, legal, regulatory accounting or other specialist or technical advice or services. You are to rely on your own independent appraisal of and investigations into all matters and things contemplated by this presentation. By accepting this presentation, you agree to be bound by the foregoing limitations. Kindly note that this presentation does not represent an offer of funding since any facility to be granted in terms of this presentation would be subject to KFH Capital obtaining the requisite internal and external approvals.

This presentation is not intended for the use of retail clients and must not be acted on or relied on by persons who are retail clients. Any investment or investment activity to which this presentation relates is only available to persons other than retail clients and will be engaged in only with such persons. Persons into whose possession this presentation comes are required by KFH Capital to inform themselves about and to observe any such restrictions.

© KFH Capital K.S.C.C. All rights reserved.



Table of Contents

1	Equity Markets – Update
2	Commodities - Overview
3	Kuwait Market – Monthly Summary



Equity Markets – Update

Equities to remain under pressure amid continued rate hikes and Q3FY22 corporate earning announcements

Global Equities hit hard amid tightening of financial conditions

- Rising interest rates combined with more hawkish forward-looking statements result in significant declines as equities test key support levels
- II. The monthly fund flows also indicate an increased fund outflow for the fourth consecutive month since June 2022. The out flow in global equities during September 2022 was to the tune of USD 53.13 billion. Higher when compared to August out flow of USD 50.72 billion

GCC markets impacted by the global sell off and decline in crude prices

- I. GCC markets were no exception as all the indices closed in the red with Kuwait Premier market Index being the top loser with 7.50% decline on a monthly basis.
- II. On valuations the regional markets trade at a P/Ex 15-16x after the monthly decline. With the exception of Abu Dhabi all other indices trade at a discount to the regional valuations.
- III. The DFM witnessed the listing of the toll road operator SALIK which rose 20% above its listing price of AED 2

Global Equity Markets	Index Closing*	MTD (%)	YTD (%)	Market Cap (USD Billion)	P/Ex
NASDAQ 100 Index	10,971.22	(10.60)	(32.77)	13,576.00	21.99
S&P 500 Index	3,585.62	(9.34)	(24.77)	31,817.37	17.46
FTSE 100	6,893.81	(5.36)	(6.65)	1,895.50	9.71
STOXX Europe 600	387.85	(6.57)	(20.49)	10,743.17	10.90
German Dax Index	12,114.36	(5.61)	(23.74)	1,270.73	12.00
Hang Seng Index	17,222.83	(13.69)	(26.39)	19,715.16	8.43
S&P GCC Composite Index	148.53	(6.96)	(0.94)	893.63	14.75
Kuwait - Premier Market Index	7,949.86	(7.50)	4.07	118.63	13.15
Saudi Arabia	11,405.32	(7.15)	1.10	2,882.53	15.06
Abu Dhabi	9,750.82	(1.25)	14.87	574.20	26.08
Dubai	3,339.15	(3.02)	4.48	119.86	8.39
Qatar	12,695.27	(5.44)	9.20	176.24	13.85

Source: Refinitiv; *Index Closing as of September 30; 2022; Valuations are on TTM basis;



For Private Use Only

3

Tadawul All Share Index (TASI) – Daily Candlestick Chart



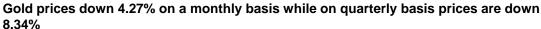


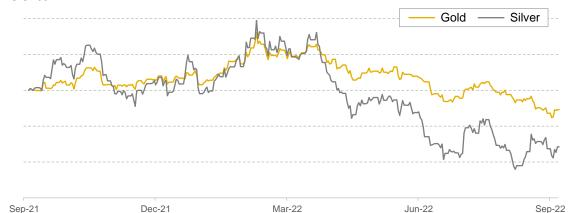
Commodities – Overview

Commodities record double digit decline driven by weak fundamentals with potential downside

- Gold closed the month at USD 1,662.40 down 4.27% on a monthly basis; when compared to previous quarter the prices are down 8.34%. At current price levels the precious metals trades below USD 1,700 support level which acts as resistance now.
- The monthly average price for Brent stood at USD 90.57 per barrel down 7.34% compared to previous month average price of USD 97.74 per barrel
- The technical outlook for crude has potential downside risks. At current price levels of USD 90.25 per barrel the brent traded below its long-term price averages.
- The 200-day Exponential Moving Average (EMA) for brent is USD 97.43 while the 50-Day EMA is at USD 94.74 per barrel.
- Brent has resistance at USD 90 a close above should result in oil testing USD 95 per barrel resistance level. Support levels are at USD 85







Source: Refinitiv, as of September 30; 2022



Kuwait Market – Monthly Summary

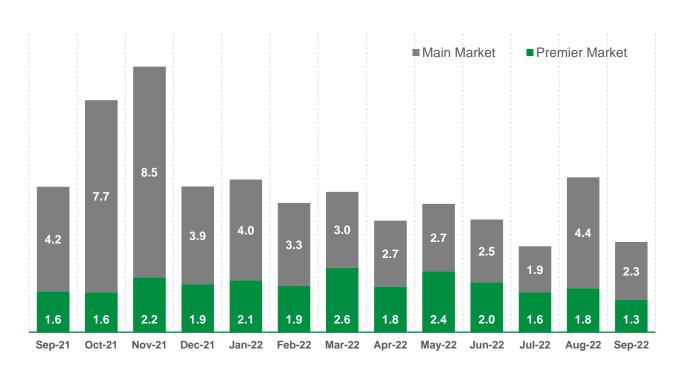


KSE Trading Parameters – Volume Traded

The total number of shares traded during the month of September stood at 3.61 billion shares down 41.76% compared to previous month volumes of 6.21 billion

The Premier market segment recorded an average 63.17 million shares of trading during September. A decline when compared to 76.84 million shares of monthly average trading during August.

KSE Market Volume - in Billion Shares



Volume (Million Shares)	Sep-21	Oct-21	Nov-21	Dec-21	Jan-22	Feb-22	Mar-22	Apr-22	May-22	Jun-22	Jul-22	Aug-22	Sep-22	2022	YTD Daily Average
Premier Market	1,645.75	,	2,203.93	,	2,078.44	1,856.02	2,590.50	1,819.48	2,433.38	2,005.09	,	1,767.39	1,287.27	17,428.91	96.83
Main Market	4,197.25	7,705.05			4,045.12	3,329.85	3,040.37	2,645.62	2,718.45					26,922.40	149.57
All Share			10,657.87	5,847.57	6,123.56	5,185.87	5,630.87	4,465.10	5,151.83	4,517.27	3,445.37	6,212.88	3,618.55	44,351.31	246.40

Source: Refinitiv, as of September 30, 2022

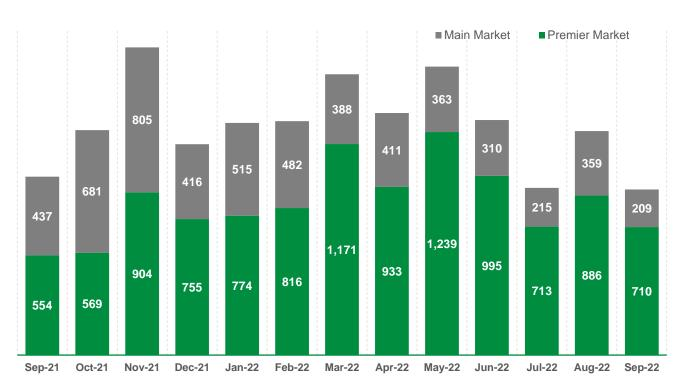


KSE Trading Parameters – Value Traded

The total value traded stood at KWD 919.77 million for the month of September 2022, down 26.08% compared to previous month

Premier Market which contributes over 70% of the market value traded stood at KWD 885.67 million. While the Main Market value traded stood at KWD 358.59 million.

KSE Market Value - in KWD Million



Value (KWD Million)	Sep-21	Oct-21	Nov-21	Dec-21	Jan-22	Feb-22	Mar-22	Apr-22	May-22	Jun-22	Jul-22	Aug-22	Sep-22	2022	YTD Daily Average
Premier Market	553.88	568.87	903.61	754.95	773.99	816.43	1,171.48	933.38	1,238.86	995.17	713.06	885.67	710.33	8,238.37	45.77
Main Market	436.97	680.96	805.09	415.82	515.26	482.10	387.51	411.08	363.03	310.32	215.06	358.59	209.44	3,252.39	18.07
All Share	990.85	1,249.83	1,708.71	1,170.77	1,289.25	1,298.53	1,558.98	1,344.46	1,601.89	1,305.49	928.11	1,244.27	919.77	11,490.75	63.84

Source: Refinitiv, as of September 30, 2022



For Private Use Only

8

Kuwait Premier Market – Daily Candlestick Chart





Key Contacts

KFH Capital Investment Company K.S.C.C.

Investment Banking Division – Research Department

P.O. Box: 3946 Safat,13040 Kuwait

Tel.(+965) 2298 7000

Company: www.kfhcapital.com.kw

Email: ird@kfhcapital.com.kw



Confidential 10