


KFHC Market Monitor

Monthly - Equity Market Updates

January 2022



Important Notice

This information is only intended for the client and should not be passed on to any other person.

This presentation is provided for information purposes only on the express understanding that the information contained herein will be regarded and treated as strictly confidential. It is not to be delivered nor shall its contents be disclosed to anyone other than the entity to which it is being provided and its employees without the prior written consent of KFH Capital Investment Company K.S.C.C. ("KFH Capital").

Moreover, it shall not be reproduced or used, in whole or in part, for any purpose other than for the consideration of the financing or transaction or services described herein, without the prior written consent of KFH Capital. The information contained in this presentation does not purport to be complete and is subject to change. This is a commercial communication. The presentation does not include a personal recommendation and does not constitute an offer, or the solicitation of an offer for the sale or purchase of any financial product, service, investment or security.

Whilst every care has been taken in preparing this document, no member of KFH Capital gives any representation, warranty or undertaking and accepts no responsibility or liability as to the accuracy or completeness, timeliness or correctness of the information set out in this document. All views, opinions and estimates contained in this document may be changed after publication at any time without notice. Past performance is not indicative of future results. For the avoidance of doubt, our duties and responsibilities shall not include tax advisory, legal, regulatory accounting or other specialist or technical advice or services. You are to rely on your own independent appraisal of and investigations into all matters and things contemplated by this presentation. By accepting this presentation, you agree to be bound by the foregoing limitations. Kindly note that this presentation does not represent an offer of funding since any facility to be granted in terms of this presentation would be subject to KFH Capital obtaining the requisite internal and external approvals.

This presentation is not intended for the use of retail clients and must not be acted on or relied on by persons who are retail clients. Any investment or investment activity to which this presentation relates is only available to persons other than retail clients and will be engaged in only with such persons. Persons into whose possession this presentation comes are required by KFH Capital to inform themselves about and to observe any such restrictions.

© KFH Capital K.S.C.C. All rights reserved.



Table of Contents

1	Equity Markets – Update
2	Commodities - Overview
3	Kuwait Market – Monthly Summary



Equity Markets – Update

Global equities to be volatile / reactive to vital announcements which includes corporate earnings, Fed monetary policy announcements etc. going into the second month of 2022

Over 75% of the 168 S&P500 companies report full year 2021 earnings above analyst estimates

- On sector basis Energy sector recorded the highest earnings growth as the sector reported net profits compared to losses during FY20.
- II. It was followed by Materials / Commodities sector which saw profits move up by 63.9% on the back of improved prices
- III. Surprise earnings include franchises like Starbucks and MacDonalds which have recorded lower profits primarily due to higher material costs. Guidance for 2022 is also lower again due to material costs.

Full year earning announcements to drive regional markets

- I. Most GCC close in the green on the back of 17.27% surge in Crude oil prices on monthly basis. Saudi Arabian All Share Index (TASI) was the top performer with 8.78% gains on Year-to-Date basis
- II. As we write a couple of Kuwait banks report robust net profits, driven by lower provisions and higher investment income during 2021.

Global Equity Markets	Index Closing*	M-o-M (%)	YTD (%)	Market Cap (USD Billion)	P/Ex
NASDAQ 100 Index	14,930.05	-8.52	-8.52	17,840.79	29.45
S&P 500 Index	4,515.55	-5.26	-5.26	39,570.37	23.47
FTSE 100	7,464.37	1.08	1.08	2,103.97	15.71
STOXX Europe 600	468.88	-3.88	-3.88	13,055.86	17.14
German Dax Index	15,471.20	-2.60	-2.60	1,648.74	14.66
Hang Seng Index	23,802.26	1.73	1.73	25,521.92	11.18
S&P GCC Composite Index	160.38	6.97	6.97	893.63	14.75
Kuwait - Premier Market Index	8,012.87	4.89	4.89	108.80	13.71
Saudi Arabia	12,271.84	8.78	8.78	2,818.76	22.00
Abu Dhabi	8,704.26	2.54	2.54	426.44	21.69
Dubai	3,203.08	0.22	0.22	96.04	10.06
Qatar	12,498.20	7.50	7.50	174.80	16.31

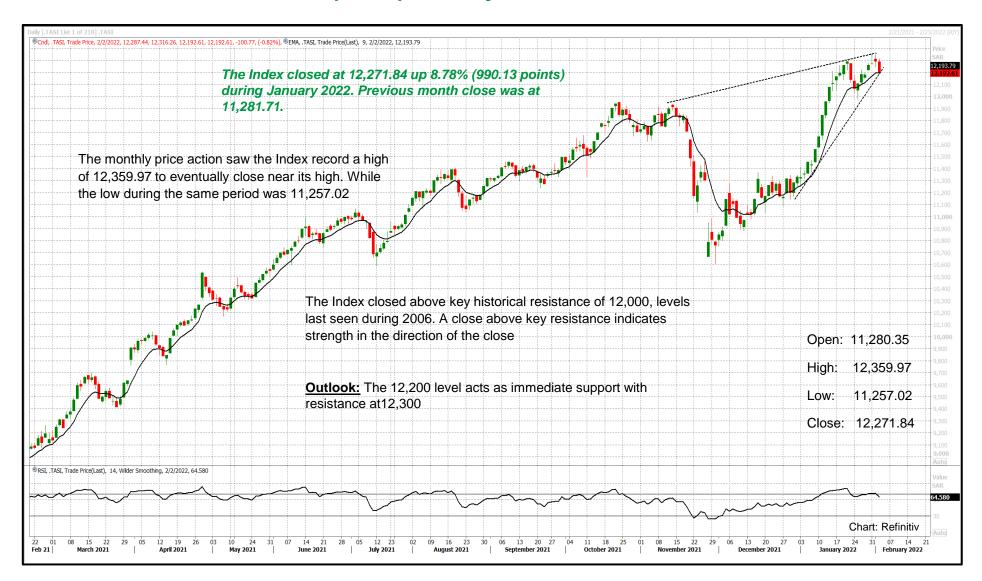
Source: Refinitiv; *Index Closing as of January 31; 2022; Valuations are on TTM basis;



For Private Use Only

3

Tadawul All Share Index (TASI) – Daily Candlestick Chart

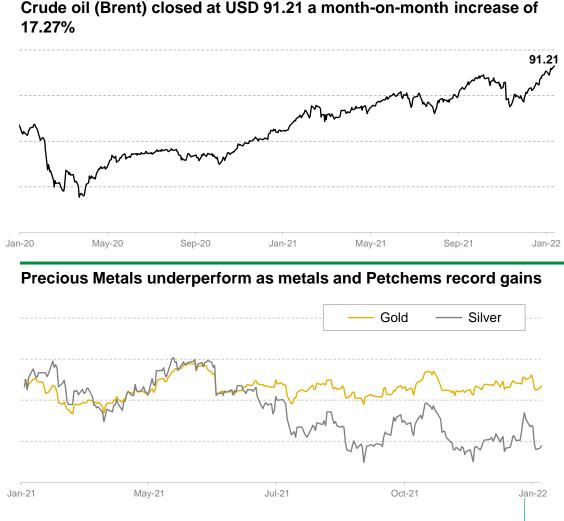




Commodities – Overview

Major commodities continue to remain elevated as they record price gains month-on-month basis except for precious metals which close in the negative

- The January 2022 average price for the Brent crude stood at USD 85.57 per barrel up 14.40% compared to previous month average price of USD 74.80 per barrel.
- Technically the brent closed above key significant resistance of USD 85 per barrel, levels last seen during 2018. Towards the end of January, it traded above the immediate resistance of USD 90, however could not sustain as it closed at UD 89 as we write.
- A sustained close above the USD 90 resistance should result in brent to test USD 95 levels with immediate support at USD 85 per barrel
- Among the precious metal Gold closed at USD 1,795 per Oz which is a decline of 5.18% on a Year-to-Date basis. While Silver was down 14.95% to USD 22.4 per Oz during the same period.
- On charts, for gold USD 1,800 level is key support which is under test as we write a close below would result in it testing USD 1,750-1,700 support levels



Source: Refinitiv, as of January 31; 2022



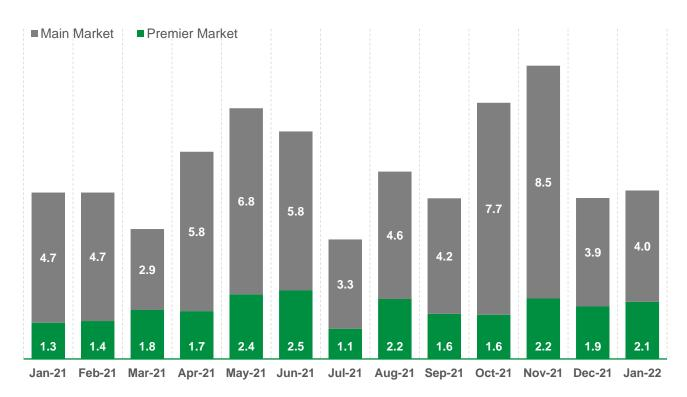
Kuwait Market – Monthly Summary



KSE Trading Parameters - Volume

- A total of 6.12 billion shares were traded on Kuwait Boursa for the month of January 2022, an increase of 4.72% over previous month levels of 5.84 billion
- The growth when compared to same period last year was 1.20% in volumes
- The Premier Market volumes stood at 2.07 billion shares while the Main Market volumes were at 4.04 billion during January 2022

KSE Market Volume - in Shares Billion



Volume (Million Shares)	Jan-21	Feb-21	Mar-21	Apr-21	May-21	Jun-21	Jul-21	Aug-21	Sep-21	Oct-21	Nov-21	Dec-21	Jan-22	2021	YTD Daily Average
Premier Market	1,314.98	1,381.07	1,777.39	1,742.99	2,352.61	2,488.20	1,097.16	2,189.68	1,645.75	1,604.31	2,203.93	1,901.83	2,078.44	21,699.91	98.97
Main Market	4,735.99	4,665.99	2,945.44	5,788.23	6,763.52	5,784.07	3,251.04	4,628.45	4,197.25	7,705.05	8,453.93	3,945.75	4,045.12	62,864.69	192.62
All Share	6,050.97	6,047.06	4,722.83	7,531.22	9,116.13	8,272.27	4,348.20	6,818.13	5,843.00	9,309.36	10,657.87	5,847.57	6,123.56	84,564.61	291.60

Source: Refinitiv, as of January 31, 2022

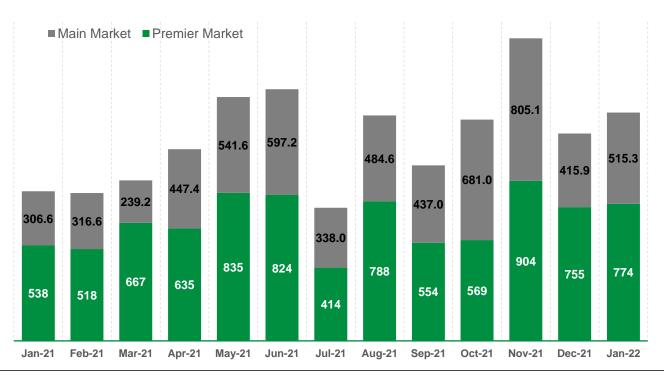


KSE Trading Parameters – Value Traded

The total value traded stood at KWD 1.28 billion up 10.12% compared to previous month KWD 1.17 billion

- When compared to same period last year the increase in value traded was to the tune of 52.59%.
- The Premier market value traded was at KWD 773.99 million. While Main market value traded stood at KWD 515.26 million

KSE Market Value - in KWD Million



Value (KWD Million)	Jan-21	Feb-21	Mar-21	Apr-21	May-21	Jun-21	Jul-21	Aug-21	Sep-21	Oct-21	Nov-21	Dec-21	Jan-22	2021	YTD Daily Average
Premier Market	538.34	518.11	667.90	635.35	835.38	824.09	413.68	788.10	553.88	568.87	903.61	754.95	773.99	8,002.25	36.86
Main Market	306.57	316.64	239.22	447.37	541.62	597.23	337.95	484.56	436.97	680.96	805.09	415.82	515.26	5,610.00	24.54
All Share	844.91	834.75	907.12	1,082.72	1,377.00	1,421.32	751.63	1,272.66	990.85	1,249.83	1,708.71	1,170.77	1,289.25	13,612.25	61.39

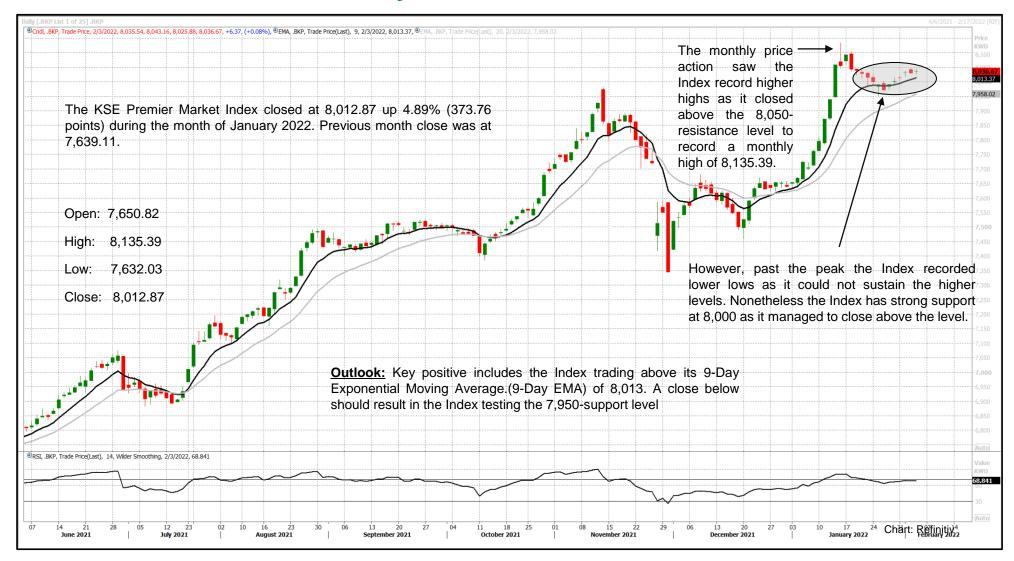
Source: Refinitiv, as of January 31, 2022



For Private Use Only

8

Kuwait Premier Market – Daily Candlestick Chart





Key Contacts

KFH Capital Investment Company K.S.C.C.

Investment Banking Division – Research Department

P.O. Box: 3946 Safat,13040 Kuwait

Tel.(+965) 2298 7000

Company: www.kfhcapital.com.kw

Email: ird@kfhcapital.com.kw



Confidential 10